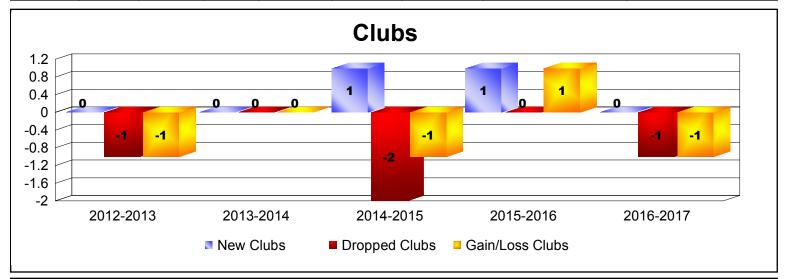
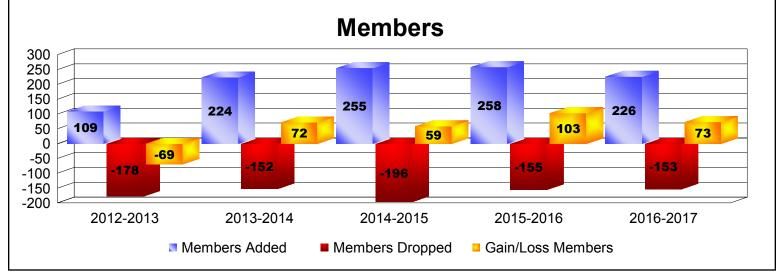
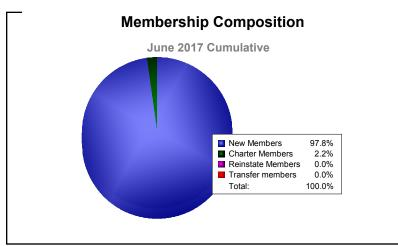
District 337 E

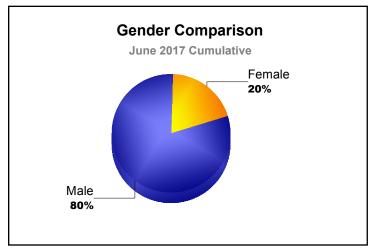
As of June 2017 Cumulative

Year	New Clubs	Dropped Clubs	Gain/ Loss Clubs	New Members	Charter Members	Reinstate Members	Transfer Members	Total Member Added	Total Members Dropped	Gain/ Loss Members
2012-2013	0	-1	-1	106	0	0	3	109	-178	-69
2013-2014	0	0	0	220	0	1	3	224	-152	72
2014-2015	1	-2	-1	179	54	4	18	255	-196	59
2015-2016	1	0	1	226	23	7	2	258	-155	103
2016-2017	0	-1	-1	221	5	0	0	226	-153	73
Average	0	-1	0	190	16	2	5	214	-167	48









MBR0065 Page 1 of 1 7/21/2017 12:51:09PM